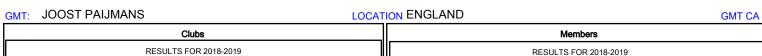


MONTHLY MEMBERSHIP PROGRESS REPORT

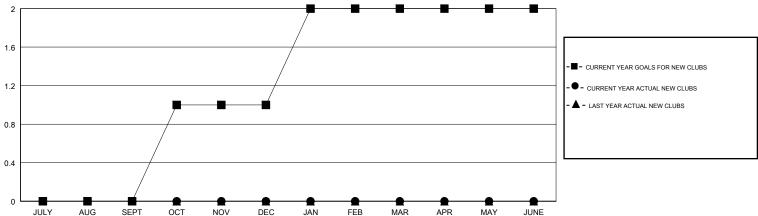
District 105 C

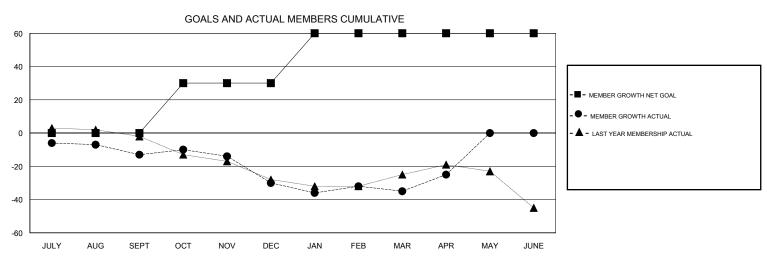
Results as of: 04/30/2019



Clubs				Members			
RESULTS FOR 2018-2019				RESULTS FOR 2018-2019			
QUARTER	NEW CLUB GOAL	NEW CLUBS	DROPPED CLUBS	QUARTER	MEMBER GROWTH NET GOAL	MEMBER GROWTH ACTUAL	DROPPED MEMBERS ACTUAL (including transfers)
JULY/AUG/SEPT	0	0	1	JULY/AUG/SEPT	0	20	27
OCT/NOV/DEC	1	0	0	OCT/NOV/DEC	30	13	30
JAN/FEB/MAR	1	0	0	JAN/FEB/MAR	30	25	27
APR/MAY/JUNE	0	0	0	APR/MAY/JUNE	0	15	5

GOALS AND ACTUAL NEW CLUBS CUMULATIVE





DROPPED CLUBS: 1 DROPPED MEMBERS		32 CLUBS OF 51 ADDED 1 OR MORE NEW MEMBERS	GENDER DISTRIBUTION MALE 527 (64.19%) FEMALE 294 (35.81%) Women Percentage Fiscal Year Goal: 20%		
DECEASED	8	CLICK HERE FOR CUMULATIVE	TOTAL FAMILY UNIT MEMBERS	111	
CLUB CANCELLED	0	MEMBERSHIP DATA		57	
OTHER	81		FAMILY MEMBERS PAYING HALF DUES		
TOTAL	89				